

CATALOG OF INSINERATORS



ONLINE CATALOG





European Conformity



Enterprise Attestation









OWN PRODUCTION

«Eco-Spectrum» LLC has its OWN PRODUCTION, the company develops and manufactures waste disposal and neutralization equipment, and carries out turnkey projects by implementing automated complexes for thermal neutralization and waste disposal, equipped with gas cleaning and heat recovery systems. Our own production facilities and the expertise of employees allows our customers to receive a modern product that meets all the requirements of environmental legislation.



The production of "Eco-Spectrum" LLC is based on research, technology and innovations, the company is constantly improving and introducing unique solutions that improve the operating, performance and quality specifications of the equipment.



INDUSTRY LEADER

The company holds a leading position in the production of industrial equipment for waste neutralization and disposal with the generation of heat and electricity, and according to the Federal Service of State Statistics it has been awarded with multiple "Industry Leader" certificates among manufacturers of industrial equipment.

Patents

No. 2735825 «Incinerator»; No. 203231 «Rotary incinerator».

INSINERATORS

INSINERATORS SERIES: VOLKAN®, HURIKAN® AND HURIKAN® ROTARY

CONSTRUCTION

The incinerators manufactured by "Eco-Spectrum" are made for thermal waste utilization. Various series and models of equipment are applied depending on the type, aggregative state and morphological composition of waste. The units are designed to work 24/7 in any climatic conditions ranged from -60 °C to +45 °C, it's appropriate to portable, modular and stationary models. The unique technology of combined lining provides high temperatures in the incinerator chambers that makes it possible to ensure rapid disposal of waste and afterburning of flue gases. These Incinerators can be used for the disposal of more than 4,700 types of waste, hazard class: III, IV, and V.

MAIN UNITS: THE INCINERATOR HAS A TWO-CHAMBER STRUCTURE.

The combustion chamber is made using a unique monolithic concrete lining. The walls of the casing on the inside have anchored type stainless steel with compensation coatings and frequent spacing to ensure reliable fastening of the concrete lining, excluding cracking as a result of various thermal expansions of materials.

The afterburn chamber is made for afterburning combustion products and high-quality neutralization of flue gases. An additional layer of high-temperature composite coatings of the afterburn chamber's linings provides their additional protection against thermal and chemical effects.

🔁 ECO-SPECTRUM

The Installation's structure

The installation's units are sand-blasted, after that it is prepared for applying the primer, and then painted with high-temperature resistant paints and enamels. This technology provides high resistance to corrosion and increases the durability of the equipment as a whole. Welded seams are made by highly qualified experts and meet all the requirements of the National Standard Agency.

Control panel and fuel supply system

The PLC-based control panel provides control automation and monitoring of combustion processes. All electrical cables and fuel supply system are installed in cable channels, fine filters and a deaerator are installed, a built-in archiver and remote connection through a local mobile operator allows you to control operations remotely.

VOLKAN SERIES®



VOLKAN® 150

SPECIFICATIONS:

The volume of main chamber	0,34 м ³	
Volume of gas afterburning chamber	0,4 м ³	
Burning rate up to	40 kg/hour	
Dimensions	1,4 х 0,92 х 3,1 м	
(LxWxH)		
Loading Window (LxW)	0,64 х 0,5 м	
Weight	1,2 tons	
Fuel type: diesel/gas/fuel oil/waste oil		



VOLKAN® 750

SPECIFICATIONS:

The volume of main chamber	1,3 м ³
Volume of gas afterburning chamber	1,08 м ³
Burning rate up to	75 kg/hour
Dimensions	2,5 x 2,7 x 2,4
(LxWxH)	
Loading Window (LxW)	2,1 х 0,9 м
Weight	4 tons

м

Fuel type: diesel/gas/fuel oil/waste oil



VOLKAN® 20	0
SPECIFICATIONS:	
The volume of main chamber	0,62 M ³

The volume of main chamber	0,62 м ³
Volume of gas afterburning chamber	0,75 м ³
Burning rate up to	40 kg/ho
Dimensions	2,2 x 1,2
(LxWxH)	
Loading Window (LxW)	0,75 x 0,
Weight	2,1 tons

Fuel type: diesel/gas/fuel oil/waste oil

40 kg/hour

2,2 х 1,2 х 3,1 м

0,75 х 0,75 м



VOLKAN® 1000

SPECIFICATIONS:

The volume of main chamber	1,85 м ³
/olume of gas afterburning chamber	1,08 м ³
Burning rate up to	75 kg/hour
Dimensions	4,5 х 3,1 х 2,1 м
LxWxH)	
.oading Window LxW)	2,2 х 0,9 м
Veight	3,8 tons

Fuel type: diesel/gas/fuel oil/waste oil



VOLKAN® 500

SPECIFICATIONS:

The volume of main chamber : 0,92 M³ Volume of gas afterburning chamber Burning rate up to Dimensions

(LxWxH)

(LxW)

Weight

Loading Window

2,5 х 2,1 х 2,4 м 1,5 х 0,9 м

50 kg/hour

1,08 m³

3,4 tons

Fuel type: diesel/gas/fuel oil/waste oil



VOLKAN® 1500

SPECIFICATIONS: The

The volume of main chamber .	4,15 м ³
Volume of gas afterburning chamber	2,8 м ³
Burning rate up to	150 kg/hour
Dimensions	8,5 х 2,4 х 2,1 м
(LxWxH)	
Loading Window (LxW)	3,1 х 1,6 м
Weight	7,6 tons

Fuel type: diesel/gas/fuel oil/waste oil





VOLKAN® 1750

SPECIFICATIONS:

The volume of main chamber	3,71 м ³	
Volume of gas afterburning chamber	2,8 м ³	
Burning rate up to	150 kg/hour	
Dimensions	4,6 x 3,5 x 2,2	
(LxWxH)		
Loading Window (LxW)	2,2 х 1,8 м	
Weight	6 tons	
Fuel type: diesel/gas/fuel oil/waste oil		

м



VOLKAN® 2000 SPECIFICATIONS: The volume of main chamber : 3,7 M³ Volume afterbur

Volume of gas afterburning chamber	3,9 м³
Burning rate up to	150 kg/hour
Dimensions	4,4 х 3,7 х 3,6 м
(LxWxH)	
Loading Window	1,28 x 1 M (LxW)
Weight	6,9 tons

Fuel type: diesel/gas/fuel oil/waste oil

- The VOLKAN series incinerators are ideal for the disposal of varied daily minor waste. All units of the VOLKAN series are equipped with a gas afterburning chamber designed to keep the gas for at least 2 seconds at high temperature to achieve the required ecological concentrations.
- Optional list of units: gas cleaning system, waste supply unit, heat recuperator.
- Implication of concrete lining allows for high • operating temperatures and increases the efficiency of detoxification, while the use of heat-insulating materials with a unique fastening technology as part of the lining extends the service life of the equipment.
- The control panel is on the outside of unit's casing, • that makes operation process convenient.
- The State Ecological Expertise certified • conformance of application of VOLKAN series installations all over the Russian Federation at the national level.

SERIES HURIKAN®



HURIKAN® 70

SPECIFICATIONS:

The volume of main chamber Volume of gas afterburning chamber	0,9 - 0,7 м ³ 1,15 м ³
Burning rate up to	70 kg/hour
Dimensions	2,4 х 1,7 х 2,2 м
(LxWxH)	
Loading Window (LxW)	1,3 х 0,9 м
Weight	3 tons

Fuel type: diesel/gas/fuel oil/waste oil



HURIKAN® 150

SPECIFICATIONS:

The volume of main chamber	1,1 - 0,8 м ³
Volume of gas afterburning chamber	2,15 m³
Burning rate up to	150 kg/hour
Dimensions	2,9 х 2 х 2,2 м
(LxWxH)	
Loading Window (LxW)	1,6 х 0,9 м
Weight	3,6 tons

Fuel type: diesel/gas/fuel oil/waste oil

HURIKAN® 200

SPECIFICATIONS:

The volume of main chamber 3,5 - 2,6 M³ Volume of gas afterburning chamber Burning rate up to Dimensions

(LxWxH) Loading Window (LxW)

Weight

1,8 х 1,3 м 6 tons

200 kg/hour

3,5 х 2,4 х 2,5 м

2,68 M³

Fuel type: diesel/gas/fuel oil/waste oil

HURIKAN series incinerators with highperformance and round-the-clock operation are ideal for the disposal and neutralization of MSW, including bulky waste, biological, medical, agricultural, industrial waste, ship waste, oil processing and production enterprises waste, expired medicines, confiscated goods, archives, etc. The list of State Environmental Expert Review wastes includes more than 4000 types of Federal Classificatory Catalog of Wastes.





8





HURIKAN® 300

SPECIFICATIONS:

The volume of main chamber .	4,38 - 3,55 м ³
Volume of gas afterburning chamber	5,22 M ³
Burning rate up to	300 kg/hour
Dimensions	6 x 2,4 x 2,85 M
(LxWxH)	
Loading Window (LxW)	1,3 х 1,87 м
Weight	11,5 tons

Fuel type: diesel/gas/fuel oil/waste oil



HURIKAN® **500**

SPECIFICATIONS:

The volume of main chamber :	6,5 - 5,34 м ³
Volume of gas afterburning chamber	7,5 м ³
Burning rate up to	500 kg/hour
Dimensions	6 х 2,4 х 2,5 м
(LxWxH)	
Loading Window (LxW)	1,95 х 1,87 м
Weight	16,5 tons

Fuel type: diesel/gas/fuel oil/waste oil



HURIKAN® 1000

SPECIFICATIONS:

The volume of main chamber	15 - 11,5 м ³
Volume of gas afterburning chamber	13,8 м ³
Burning rate up to	1000 kg/hour
Dimensions	12 х 2,4 х 2,85 м
(LxWxH)	
Loading Window (LxW)	3,88 х 1,87 м
Weight	22 tons

Fuel type: diesel/gas/fuel oil/waste oil

- The use of concrete lining and insulating materials • with a unique fastening technology allows for high performance.
- Optional complete set with gas cleaning system, • waste supply unit, heat recuperator.
- Optional climatic modifications from -60°C to • +45°C.
- Portable operation in field conditions and • outdoors.
- Management and control automation of • operation processes.
- Warning system SMS notifications in case of • accidents and emergencies.
- . Remote control and data backup.
- PLC engineering according to various waste • specifications.
- Hearth bar elements manufactured using a • proprietary technology ensure continual high performance 24/7.



Patent №2735825 for the invention of «Incinerator»

SERIES HURIKAN® ROTARY



HURIKAN® 200 R

2,3 M³

200 kg/hour

7,2 х 3,8 х 7,5 м

nominal-rated

SPECIFICATIONS:

The volume of main chamber : 1,9 M³ Volume of gas afterburning chamber Burning rate up to Dimensions (LxWxH) Loading Window (LxW) Weight

15 tons

Fuel type: diesel/gas/fuel oil/waste oil



HURIKAN® 400 R

SPECIFICATIONS:

The volume of main chamber 4,09 m³ 4,14 m³ Volume of gas afterburning chamber 400 kg/hour Burning rate up to 10 х 2,4 х 7 м Dimensions (LxWxH) Loading Window nominal-rated (LxW) 20 tons Weight

Fuel type: diesel/gas/fuel oil/waste oil



HURIKAN® 1000 R

SPECIFICATIONS: The volume of m

Loading Window

(LxW)

Weight

The volume of main chamber :	8 M ³
Volume of gas afterburning chamber	14,8 м ³
Burning rate up to	1000 kg/hour
Dimensions	12 х 2,4 х 10 м
(LxWxH)	

nominal-rated

40 tons

Fuel type: diesel/gas/fuel oil/waste oil



HURIKAN® 2000 R

SPECIFICATIONS:

The volume of main chamber	15 м ³
Volume of gas afterburning chamber	24 m ³
Burning rate up to	2000 kg/hour
Dimensions	10 х 2,54 х 2,54 м
(LxWxH)	
Loading Window (LxW)	nominal-rated
Weight	50 tons

Fuel type: diesel/gas/fuel oil/waste oil



HURIKAN® 5000 R

SPECIFICATIONS:

Burning rate up to

Loading Window (LxW)

Dimensions (LxWxH)

Weight

The volume of main chamber Volume of gas afterburning chamber

25 M³ 5000 kg/hour 20 х 2,55 х 11 м

36 m³

nominal-rated

95 tons

Fuel type: diesel/gas/fuel oil/waste oil

CATALOG OF **INSINERATORS**



ECO-SPECTRUM

Perfect solution for round-the-clock operation in MSW process cycle after sorting ("tailings"), on granular waste, contaminated soils containing oil products, medical waste, industrial, wood and other high-calorie waste. Processing of paste-like and liquid waste is also availablea.

HURIKAN incinerators related to Rotary series developed by Eco-Spectrum LLC have high-strength fire-proof concrete linings, high performance and long service life.

- All models of the HURIKAN rotary series can be equipped additionally with accessory equipment to enhance operation.
- Scrubber system based on TYPHOON with a wet scrubbing circulating system ensures gas cleaning according to required standards.
- ssian Consumer Protection Agency Certification of waste treatment for more than 4,000 wastes according to Federal Classificatory Catalog of Wastes.



Patent No. 203231 for Invention of "Rotary Incinerator"

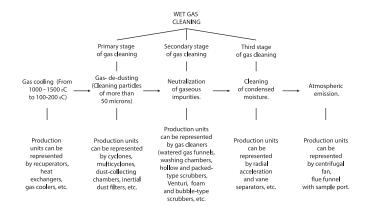
Specification may vary at project design stage and have no impact on the quality of the finished equipment.

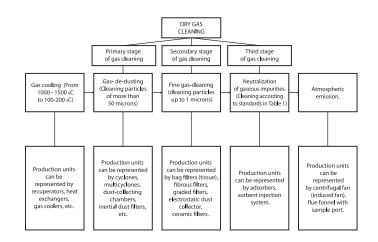
GAS CLEANING SYSTEM

While taking an active part in the implementation of environmentally friendly methods of waste disposal, "Eco-Spectrum" has developed and repeatedly implemented projects with the introduction of «wet» and «dry» flue gas cleaning systems, and their combinations.

The "wet" gas cleaning system neutralizes substances by the adsorption method, provides shock cooling of flue gases (quenching), avoiding the recombination temperature of dioxins and furans, and the exception of outfalls is ensured by a closed cycle system of water treatment.

The dry gas cleaning system ensures the smooth process management of cooling and cleaning flue gases, and reduces the carbon footprint.



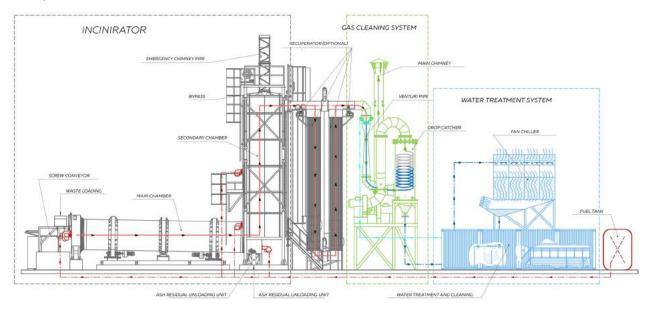




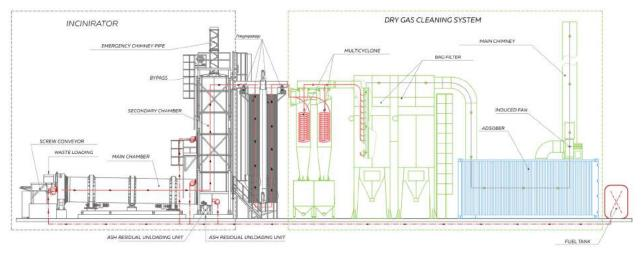
12

🖉 ECO-SPECTRUM

Schematic diagram of an incinerator with wet gas cleaning system based on a TYPHOON scrubber manufactured by "Eco-Spectrum" LLC



Schematic diagram of an incinerator with dry gas cleaning system manufactured by "Eco-Spectrum" LLC.

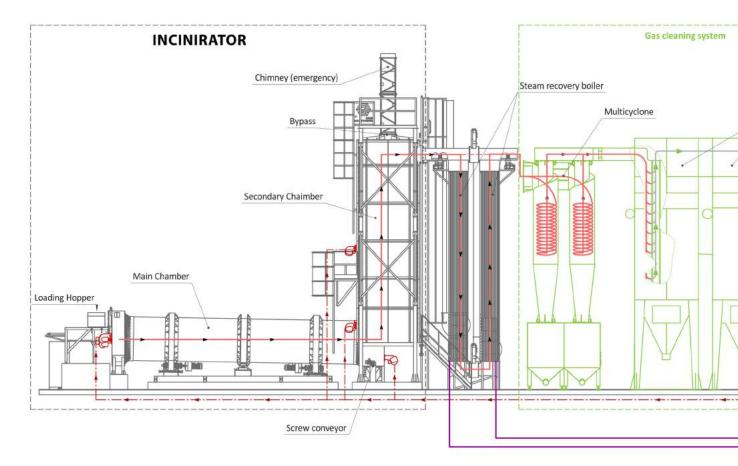


FLUE GAS RECUPERATOR

Eco-Spectrum units can be equipped with flue gas recuperators of our own production.

The use of a flue gas recuperators makes it possible to heat water with flue gases from the Installation to a temperature sufficient for heating industrial premises, that satisfies the need of an enterprise for hot water, and can also be used in technological processes.

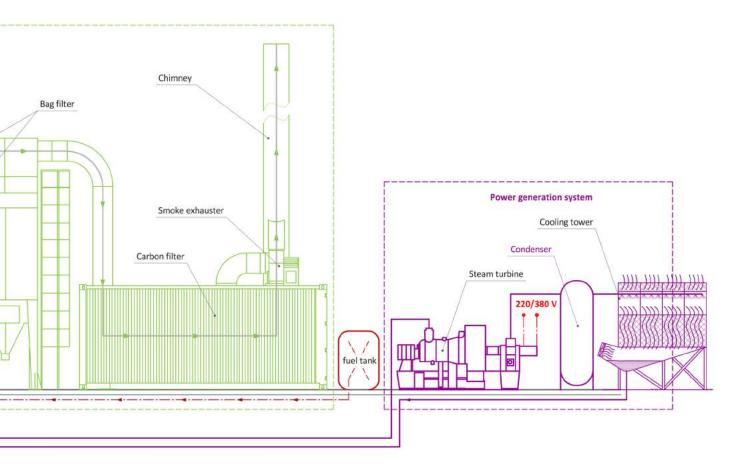
Eco-Spectrum has developed and manufactured 3 types of recuperators.



ELECTRIC ENERGY GENERATION

Eco-Spectrum units can be equipped with a Stirling engine of our own production. The use of the engine makes it possible to generate electricity, depending on the capacity of the installation, up to 600 kW. Excess electricity can be stored and accumulated in case of increased electrical load.

Steam turbines can also be used to generate electricity.



OUR ADVANTAGES

1. FULL CICLE PRODUCTION

	J
4	







STAGE 1.

Identification of customers' needs, defining Terms of Reference.

STAGE 2. Designing equipment taking into account the technical conditions of the loading platform. A comprehensive solution for the development of a general concept of the project and the technical equipment of the sites, taking into account customers' specifications.

Professional design is carried out by engineers who have highest grades in computer-aided engineering systems.

STAGE 3.

Equipment manufacturing.

Production is equipped with modern machines based on numerical program control, that ensures high quality and manufacturing precision. Assembly of equipment is carried out by a qualified staff. Full engineering cycle production of equipment is carried out by the experts of the Instrumentation and Automation Department and Automated Process Control Department.

STAGE 4.

Introduction into Service.

It's carried out by «Eco-Spectrum» engineers. Fulltime specialists carry out work on commissioning, installation, supervision and putting into operation have the appropriate qualifications and the necessary permits that guarantee quality and safety of operating equipment.





2. COMPANY ENGINEERING RESOURCES

3. QUALITY CONTROL AND INSPECTION DEPARTMENT



TECHNICAL RESOURCE MORE THAN 200 UNITS OF MACHINERY AND EQUIPMENT



HUMAN RESOURCE MORE THAN 120 EMPLOYEES



00000

QUALITY COMPLIANCE WITH

CE CERTIFICATE NO. 211299358

QUALITY CONTROL

MANUFACTURED PRODUCTS (QUALITY

TESTING OF






COMPANY DIPLOMAS AND AWARDS

Eco-Spectrum LLC annually sends its own employees to advanced training courses, and also regularly complies with standards quality for equipment. The Company takes an active part in national and international conferences and forums. The company is the winner of the national certificate «Industry Leader 2020» according to Russian Statics Agency.



Participation at online auctions



WETEX Diploma, 2018



Utilization Certificate, 2018



Certificate of Expert Maturity



Useful Model Patent "Waterheating gasproof boiler"



WASMA Diploma 2022





National Certificate "Industry Leader 2020"



Useful Model Patent "Waterheating gasproof three-course boiler"



Southern Environmental Forum

Patent for invention of "Incinerator"



Useful Model Patent "Rotary Incinerator"



Golden Mercury Diploma, 2021

16

CERTIFICATES AND QUALIFICATIONS



STATE ENVIRONMENTAL ASSESSMENT FOR 4000 TYPES OF WASTE



ENVIRONMENTAL CONFORMITY CERTIFICATE



TRADEMARK CERTIFICATE FOR VOLKAN



EUROPEAN CONFORMITY CERTIFICATE



EURASIAN ECONOMIC UNION DECLARATION



TRADEMARK CERTIFICATE FOR HURIKAN



SANITARY–EPIDEMIOLOGICAL STATEMENT



EXPERT REPORT



CERTIFICATE OF CONFORMITY ISO 9001:2015



EURASIAN ECONOMIC UNION DECLARATION



CERTIFICATE OF CONFORMITY ISO 9001:2015



CERTIFICATE OF CONFORMITY ISO 14001:2015



State Environmental Expert Review at the Federal level



European Conformity







ISO Certificate

DELIVERY GEOGRAPHY

C


MORE THAN 500 UNITS OF EQUIPMENT DELIVERED TO OVER 130 CITIES OF RUSSIA

a,



🖉 ECO-SPECTRUM

CUSTOMERS ECO-SPECTRUM





About the company Eco-Spectrum

ACCOMPLISHED PROJECTS



HURIKAN 1000 – disposal of cattle stock



HURIKAN 1000 - furniture production waste disposal



HURIKAN 300 - disposal of railway sleepers, rubberized metal cords

HURIKAN 300 - disposal of oil waste sludge



HURIKAN 500 - medical waste disposal



HURIKAN 2000 - coal dust disposal



HURIKAN 1000 - disposal of waste infected with COVID-19, HURIKAN 300 - disposal of veterinary waste medical waste







HURIKAN 400 R – waste disposal




HURIKAN 1000 R - solid waste disposal


HURIKAN 1000 R - oil sludge disposal

URIKAN 1000 R - disposal of pesticide-contaminated non-recyclable containers


FOR NOTES








FOR NOTES







Eco-Spectrum also produces equipment for waste sorting and industrial hot water boilers.



Waste sorting complexes



Industrial hot water boilers



Gas cleaning systems

COMPANY HEADQUARTERS

Eco-Spectrum LLC, Demusa M.N. str. 52, Krasnodar, Krasnodarsky region, Russian Federation.

🗞 +7 800 5555 912

⊠ info@ecospectrum.ru



www.ecospectrum.ru